



Elleci Lab is the space where new solutions come to life. In Elleci Lab we imagine and create today what will be indispensable tomorrow.

DIALOGO is the modular program that allows maximum interaction between elements in the kitchen. The Elleci design expression takes shape in the new DIALOGO project, where functionality and structural details define new standards. Its rational aesthetic expresses even more elegance, style, and ease of use.












Dialogo 360 Workstation in Black K86 Dialogo C86 Equipped Track in Black K86 Mixer Solo in Black Matt








**02** 

A new experience in the kitchen is about to begin, moments and spaces in which everything is exactly as it should be. DIALOGO allows to have everything at hand, thus improving the ergonomics while preparing food.



# **ERGONOMICS**



### Workstation

A workstation, the oversized main tank, with increased inclination floor for better water flow.

An equipped track, the first in composite, to place utensils thus increasing easiness of use in the kitchen.

A series of accessories (in aluminium silicon, alimentary polypropylene) designed to have at hand everything you need during the food preparation phase.





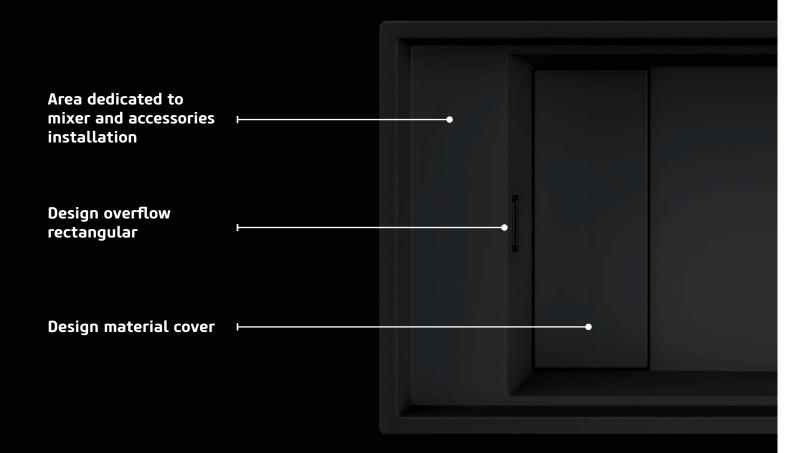


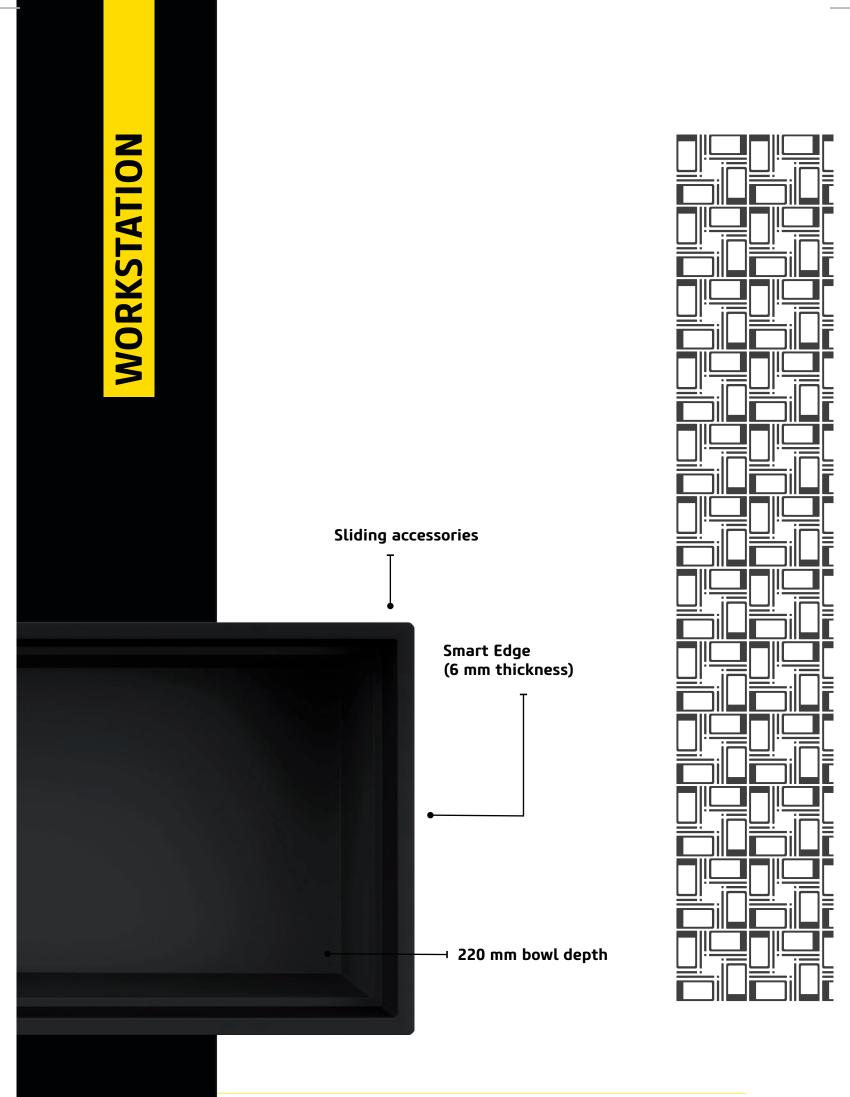




# **03**

The accessories slide along the internal edge of the sink to always be in a perfect position; the unedited cover, made of the same sink material, hides the drain and gives continuity to the spacious extra-large bowl with an increased inclination floor. A feature that, together with the rectangular overflow and the lateral area for installing mixers and accessories, underlines the incredibly innovative character of DIALOGO.



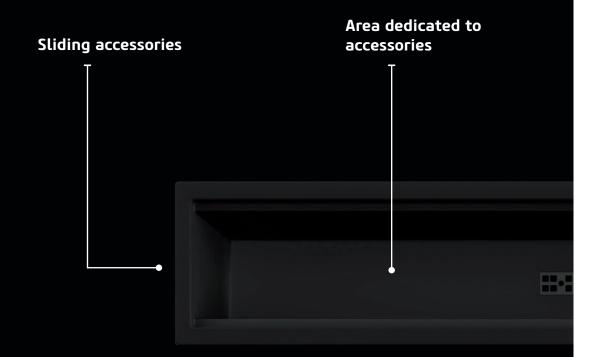




Materic cover in Black K86 and hidden waste



Do not just think about a sink - think bigger. With DIALOGO Equipped Track, ideas and possibilities of use are expanded; it is installed behind the Workstation and becomes its ideal complement. As in the Workstation, the accessories slide along the internal edge and can be positioned alternately on both spaces. It will be so easy to take a kit from the Equipped Track, place it on the Workstation and at the end put it back in its original position.



# **05**

No matter what you plan to do: with the numerous Element accessories your imagination has no limits. The accessories have been specially designed to have everything at hand. Thus, through their modularity, real dialogue is established between all the elements of the kitchen, optimizing the movements of the body, and maximizing efficiency and ease of use.



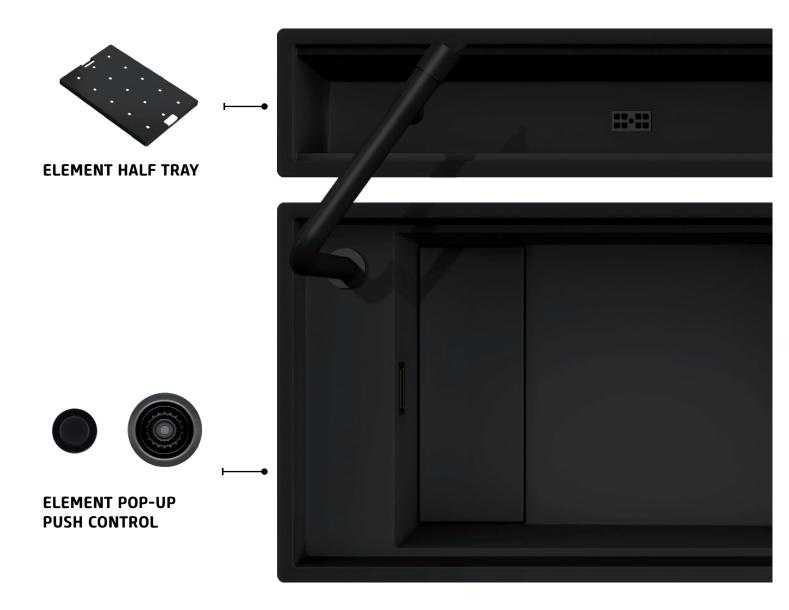


Element Kit 2 Cutting Boards in Aluminium Black Matt Element Tray in Aluminium Black Matt Element Colander Dialogo in Polypropylene Black Matt

### **ACCESSORIES DETAILS**

The workstation has the appropriate space for the accessories you want to insert. Whether it is colander, dish drainer, rollmat, cutting boards, multifunction trays, there is always a solution that makes life in the kitchen easier. The accessories are designed to be placed on the workstation and to slide along the professional edge.





By completing the modular program with the installation of the equipped track, the accessories that are not used on the workstation can be positioned right in the channel, making the available space more organized.



### **ACCESSORIES DETAILS**

### **ELEMENT COLANDER DIALOGO**




Element Colander Dialogo, made of polypropylene, is a container with small holes in it, used for washing food or for emptying food into when it has been cooked in water.

### **ELEMENT TRAY & HALF TRAY**



Element Tray is an aluminium multitasking base that can accommodate glasses, small vases, cutlery, utensils, also acting as a drip tray. Like all Dialogo accessories, Element Tray can be placed both in the Workstation and in the Equipped Track. Element Half Tray has the same functions in half-space and is exclusively dedicated to Dialogo C86 Equipped Track.

### **ELEMENT DRAINER**



Element Drainer is the practical aluminium dish drainer where you can carefully place and dry dishes in a simple and effective way.

### **ELEMENT KIT 2 CUTTING BOARDS**



Element Kit 2 Cutting Boards is an aluminium structure with two cutting boards supplied (an HPL cutting board for bread and a polypropylene cutting board).

**ELEMENT ROLLMAT 440** 



Element Rollmat is very useful for draining glasses and dishes and can also be used as a trivet to protect the work surface from hot pots and pans. Element Rollmat is made externally in alimentary silicon and with metal ribs inside, and after use, it can be rolled up and stored easily.

### **ELEMENT POP-UP PUSH CONTROL**





Element Pop-Up Push Control allows the opening and closing of the drain with a simple push action. It can be easily installed in the special dedicated lateral area, in one of the 4 rear preholes.



Element Rollmat 440 in Silicon Black Matt Element Drainer in Aluminium Black Matt Element Tray in Aluminium Black Matt



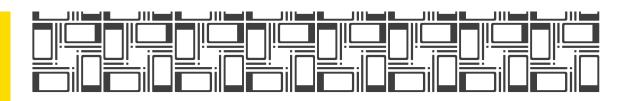
## **COLOUR AS AN ELEMENT OF STYLE**

For many just a detail, for Elleci Lab an added value.

Each colour tells a different emotion, reveals a new personality and dresses an innovative sink in an exclusive way.

The key colours, K86 Black, K96 White and K97 Light Gray delicately interpret the concepts of harmony and functionality in skilful balance.


The trendy colours, K83 Clay and K81 Night Green exceed the imagination, embodying a bold spirit that surprises for its elegance.







**K86 BLACK** 



**K97 LIGHT GREY** 



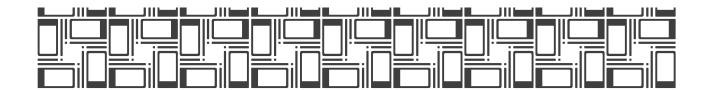
**K96 WHITE** 



**K83 CLAY** 



**K81 NIGHT GREEN** 

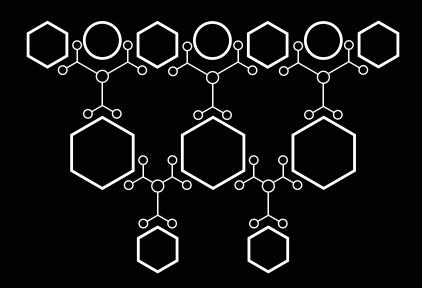


Keratek Plus is the innovative Elleci patented material, suitable for contact with food, which allows combining performance and aesthetics.

With Keratek Plus, colours come alive: 100% high definition for an incredible visual experience, with colours that never fade. Complete aesthetic integration between sink, working top and kitchen.

Its special formulation based on a blend of acrylic resins and ceramic nanoparticles makes its surface of the bowl extremely smooth, easy to clean and particularly resistant to thermal shocks and shocks.

# NANOMETRIC VIEW OF THE KERATEK PLUS MATRIX











100% STAIN REPELLENT



IMPROVED RESISTANCE TO THERMAL SHOCKS



UV PROTECTION, NO DISCOLOURATION OVER TIME



HIGH SMOOTHNESS, «EASY TO CLEAN»



IMPROVED RESISTANCE TO IMPACT



HYGIENIC PROTECTION, FOOD CONTACT CERTIFIED



Dialogo 360 Workstation in Light Grey K97 Dialogo C86 Equipped Track in Light Grey K97 Mixer Flux in Black Matt with pull-out shower



Element Kit 2 Cutting Boards in Aluminium Black Matt Element Drainer in Aluminium Black Matt Element Colander Dialogo in Polypropylene Black Matt



Dialogo 360 Workstation in Night Green K81 Element Pop-up Push Control in Black Matt Element Tray in Polypropylene Black Matt Element Rollmat 440 In Silicon Black Matt Mixer Flux in Black Matt with swivel spout and pull-out shower






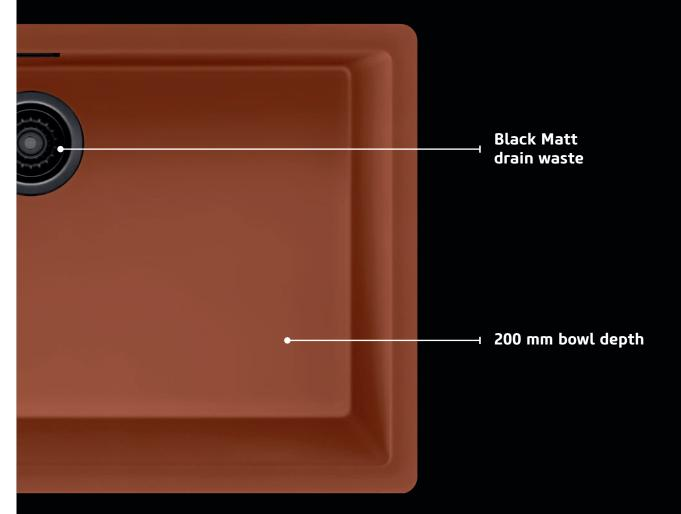


Element Drainer in Aluminium Black Matt Element Kit 2 Cutting Boards in Aluminium Black Matt Element Tray in Aluminium Black Matt Element Pop-up Push Control in Black Matt



Element Colander Dialogo in Polypropylene Black Matt Element Drainer in Alluminio Black Matt Element Pop-up Push Control in Black Matt Mixer Flux in Black Matt Zen Limited Edition brings a touch of class and style into the kitchen, thanks to the design combining bowls in trendy colours with details such as the rectangular overflow and the Black Matt drain. The two models, Zen 130 and Zen 105, meet the most popular needs for essentiality and functionality.















LAB mixers in Black Matt finish are elements that contribute to give character to the atmosphere of the environment, becoming objects that express personality and style.




Mixer Solo in Black Matt with swivel spout Mixer Tema in Black Matt with swivel spout



Mixer Flux in Black Matt with swivel spout and pull-out shower Mixer Wave in Black Matt with with high swivel spout and shower





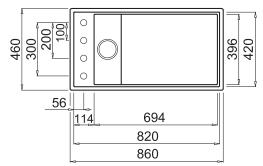






## **DIALOGO 360 WORKSTATION**





K86 BLACK



Dimensions (mm)

860 x 460

Built-in (mm)

850 x 450 R5

Undermount 820 x 420 R4



Standard



Undermount 220



Bowl Depth



Base

Standard

**SLIDING ACCESSORIES** 

**EXTRA-LARGE** 

**BOWL** 



**SMART EDGE** (6 MM THICKNESS)



DESIGN RECTANGULAR OVERFLOW





**K97 LIGHT GREY** LKD36097BKM



**K96 WHITE** LKD36096BKM



**K86 BLACK** LKD36086BKM



**K83 CLAY** LKD36083BKM




**K81 NIGHT GREEN** LKD36081BKM





## **DIALOGO C86 CANALE ATTREZZATO**





K86 BLACK



Dimensions (mm)

860 x 180

Built-in (mm)

Standard

850 x 170 R5

Undermount

820 x 140 R4



Standard

**SLIDING** 

ACCESSORIES



Undermount 150




Bowl Depth **900** Base

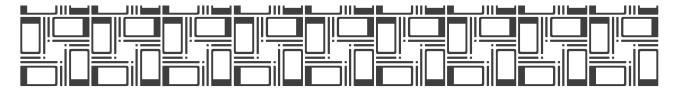


SMART EDGE (6 MM THICKNESS)



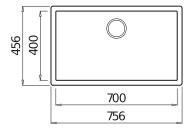






## **ZEN 130 LIMITED EDITION**





1105 CE/11



Dimensions (mm)

756 x 456

Built-in (mm)
Standard

745 x 445 R5

Undermount

700 x 400 R10



Standard

**SLIDING** 

ACCESSORIES



Undermount 200



Bowl Depth



oo Base



DESIGN RECTANGULAR OVERFLOW



SMART EDGE (6 MM THICKNESS)





**K97 LIGHT GREY** LKZ13097BKM



**K96 WHITE** LKZ13096BKM




**K86 BLACK** LKZ13086BKM



K83 CLAY LKZ13083BKM



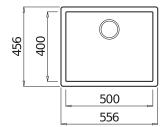
**K81 NIGHT GREEN** LKZ13081BKM





## **ZEN 105 LIMITED EDITION**







Dimensions (mm)

556 x 456

Built-in (mm)

Undermount

500 x 400 R10



Standard



DESIGN RECTANGULAR OVERFLOW

Undermount 200



Bowl Depth



Base

Standard

545 x 445 R5

ELLECI

**SLIDING** ACCESSORIES




SMART EDGE (6 MM THICKNESS)



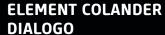
CERAMIC NANOTECHNOLOGY CN6





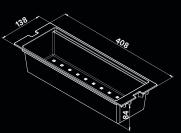
## **ELEMENT DIALOGO ACCESSORIES**





**BLACK MATT** AVP033BK

Dimensions (mm) 408 x 138 X 84

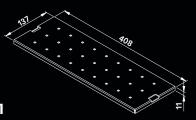




## **ELEMENT TRAY**

**BLACK MATT** AMA103BK

Dimensions (mm) 408 x 137 x 11

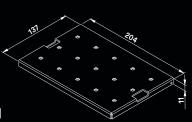




## **ELEMENT HALF TRAY**

**BLACK MATT** AMA053BK

Dimensions (mm) **204 x 137 x 11** 

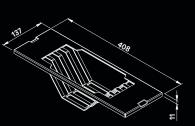




## **ELEMENT DRAINER**

**BLACK MATT** ADA103BK

Dimensions (mm)  $408 \times 137 \times 11$ 









**ELEMENT ZEN ACCESSORIES** 

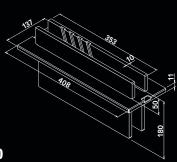




# **ELEMENT KIT 2 CUTTING BOARDS**



Dimensions (mm) 408 x 137 x 180




## **ELEMENT ROLLMAT 440**



**BLACK MATT** ARS013BK

Dimensions (mm) **300 x 440 x 10** 



# **ELEMENT POP-UP PUSH CONTROL**



ASP13002BK Dimensions (mm) ø 42

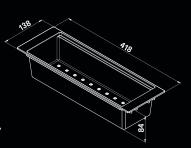


# **ELEMENT COLANDER**

ZEN

**BLACK MATT** AVP035BK


Dimensions (mm) 418 x 138 x 84



## **ELEMENT ROLLMAT 440**

**BLACK MATT** ARS013BK

Dimensions (mm)  $300 \times 440 \times 10$ 



## **MIXERS**

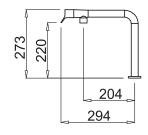
**SOLO** Single-control mixer with swivel spout

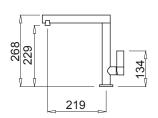
**TEMA** 

Single-control mixer with swivel spout







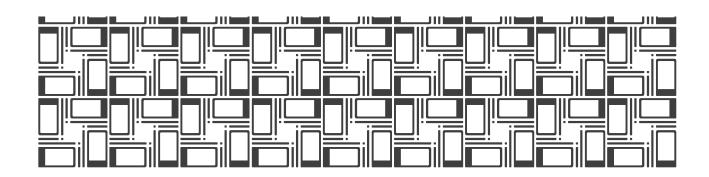


**BLACK MATT** MOKSOLBK

**CROMATO** MIKSOLCR

**BLACK MATT MOKTEMBK** 

**CROMATO MIKTEMCR** 



**FLUX** 

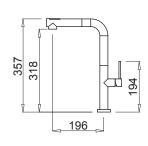
Single-control mixer with swivel spout and pull-out shower

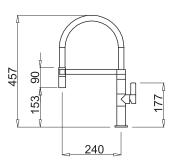
**WAVE** 

Single-control mixer with high swivel spout and shower









**BLACK MATT MOKFLUBK** 

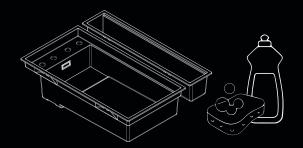
**CROMATO MIKFLUCR** 

**BLACK MATT MOKWAVBK** 

**CROMATO MIKWAVCR** 

#### **CARE AND MAINTENANCE**

Maintaining the aesthetics and functionality of the bowl over time is extremely simple. Just clean the bowl daily with water, dish detergent and a soft cloth, without letting deposits and residues act for a long time on the surfaces.



1.

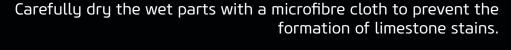
Remove any stains deriving from daily use, using a normal dish detergent, diluting it with warm water and cleaning the surfaces with a soft cloth or sponge, making small circular movements.



2.

Rinse the surfaces thoroughly with warm water.

3.







4.

To prevent the formation of limestone stains on the bowl, it is also recommended to decalcify the bowl once or twice a week, using a descaling detergent.

#### ADDITIONAL WARNINGS AND ADVICES

Do not use aggressive detergents, disgorging products, highly alkaline substances such as ammonia or caustic soda, or abrasive products.

Do not place pots, pans or coffee pots that have just been removed from the heat directly on the bowl.

Do not cut food directly on the bowl but using cutting boards.

Do not pour boiling oil, the drains may be deformed.




TEST	REFERENCE NORMATIVE	RESULT
Heat resistance (180° C)	UNI EN13310	Compliant, $\bigstar \bigstar \bigstar \bigstar \star / 5^{2}$
Thermal shock with hot water 90° / cold water 15°	UNI EN13310	Compliant, over 1000 cycles
Impact resistance	UNI EN ISO 179	Compliant, 5,04 mJ/mm²
Abrasion	UNI EN13310	Compliant, 0,02%
Resistance to chemical and staining agents <sup>1)</sup>	UNI EN13310	Compliant, $\bigstar \bigstar \bigstar \bigstar \star / 5^{2)}$
Water smoothness	UNI EN13310	Compliant
Load stability	UNI EN13310	Compliant
Durability <sup>3)</sup>	UNI EN13310	Compliant, $\bigstar \bigstar \bigstar \bigstar \star / 5^{2}$

<sup>&</sup>lt;sup>1)</sup> Resistance tests to chemical and staining agents are carried out according to the UNI reference standard EN13310. The used substances are placed on the bowl and left to deposit for 24 hours, after which the cleanability test is performed.

These results could differ in daily practice, if the deposits are allowed to act for more than 24 hours.

 $<sup>^{2)}</sup>$   $\bigstar \bigstar \bigstar \bigstar = maximum obtainable result$ 

<sup>&</sup>lt;sup>3)</sup> The reference standard UNI EN13310 considers the bowl to be durable if complying with all the standards tests listed above.





PRODUCED BY ELLECI S.P.A. Art direction Copywriting

in cooperation with

MANDARINO ADV Design and Communication

ORILIA ADV Photos and Post-production

bbold s.r.l. Printing

The catalogue is a property of Elleci S.p.A. All rights reserved. This catalogue may not be reproduced, even partially, under any circumstances, for commercial purposes without specific authorisation from Elleci. Elleci S.p.A. will not be held liable for any errors or inaccuracies in the catalogue. The data and images provided are purely indicative. Typographic printing does not always accurately reproduce shades and original materials. The reproduction of colours should therefore be considered purely indicative. Elleci S.p.A. reserves the right to make changes at any time without notice where it believes such changes are necessary to imrpove the products shown in this catalogue.